General Optical Council Registrant Survey 2021

Introduction

This report contains findings from the General Optical Council (GOC) Registrant Survey 2021, conducted online by Enventure Research in March and April 2021. All survey results presented within this report are based on data weighted by registrant type (optometrist, dispensing optician, student optometrist, student dispensing optician) to accurately reflect the GOC register. The survey received 4,880 responses, which represents a 17% response rate.

Perceptions of the GOC

Meeting strategic objectives

Registration fees

Opinion was almost equally split when asked whether the GOC charges **reasonable** registration fees



65% agreed that the GOC is building a culture of continuous improvement






agreed that the GOC is delivering world-class regulatory practice



Fitness to practise process









agreed that the GOC is transforming customer service


Less than half of respondents agreed that the GOC is fair to registrants when taking action through the fitness to practise process



COVID-19

Changes to day-to-day work


The **three most common** changes to registrants' day-to-day work as a result of the pandemic were...



Wearing or having issues with PPE


Mental health and wellbeing

26% of respondents said the pandemic has had a **significant impact** on their mental health and wellbeing











Additional cleaning and hygiene requirements



Fewer patients, appointments and clinics

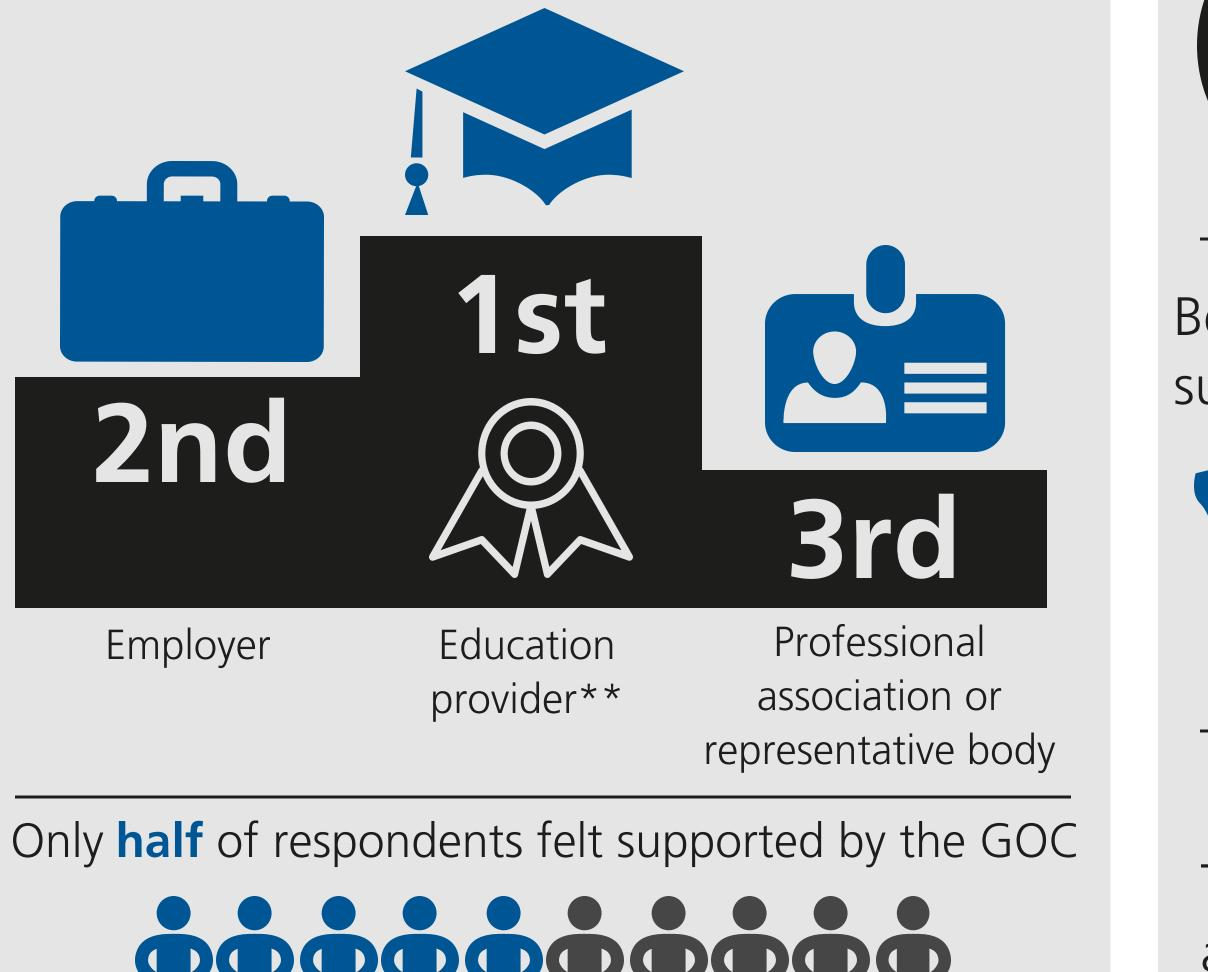
Worked beyond their hours



Found it difficult to provide patients with the sufficient level of care they needed

Feeling supported


Respondents felt **most supported*** over the last few months by...



enventure


General Optical Council

Employment and education



52% of respondents had been
furloughed by their employer
or had their educational
course suspended in the last
12 months

Being furloughed or having educational courses suspended was more common amongst...



Dispensing opticians and student dispensing opticians

Those who work for a multiple



*Education provider: 78%; Employer: 76%; Professional association or representative body: 67%; GOC 48% **Education provider selected by 78% of student respondents, not overall respondents


Satisfaction levels and the future

Job satisfaction

A larger proportion of respondents were satisfied with their job or role over the last 12 months 58% Satisfied

Future plans

Respondents planned to do the following over the next 12-24 months...





Gain additional qualifications and skills





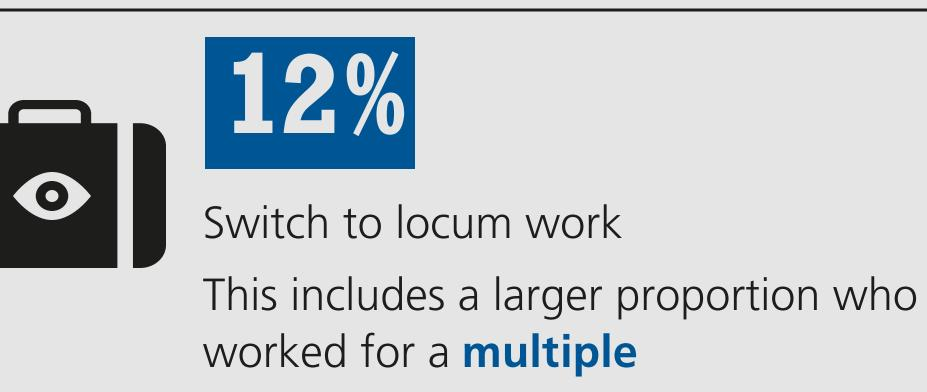
Reduce working hours





Leave the profession





Satisfaction levels

Job **satisfaction** was higher amongst...





Job **dissatisfaction** was higher amongst...







enventure General Optical Council

To view the full report, please visit the Policy and Research Papers section of the GOC website at <u>www.optical.org</u>