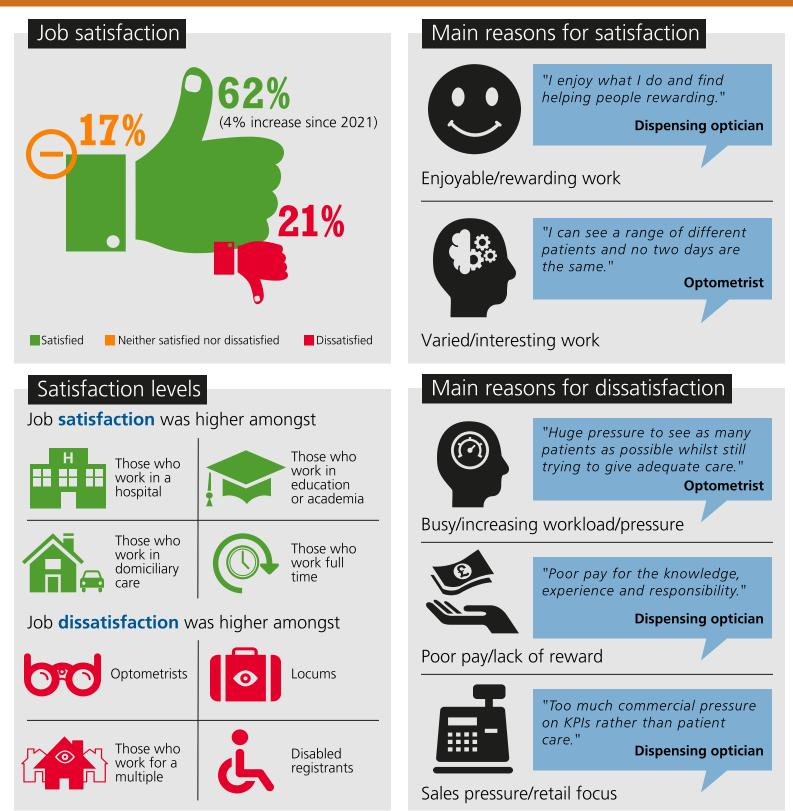
Registrant Workforce and Perceptions Survey 2022

General Optical Council

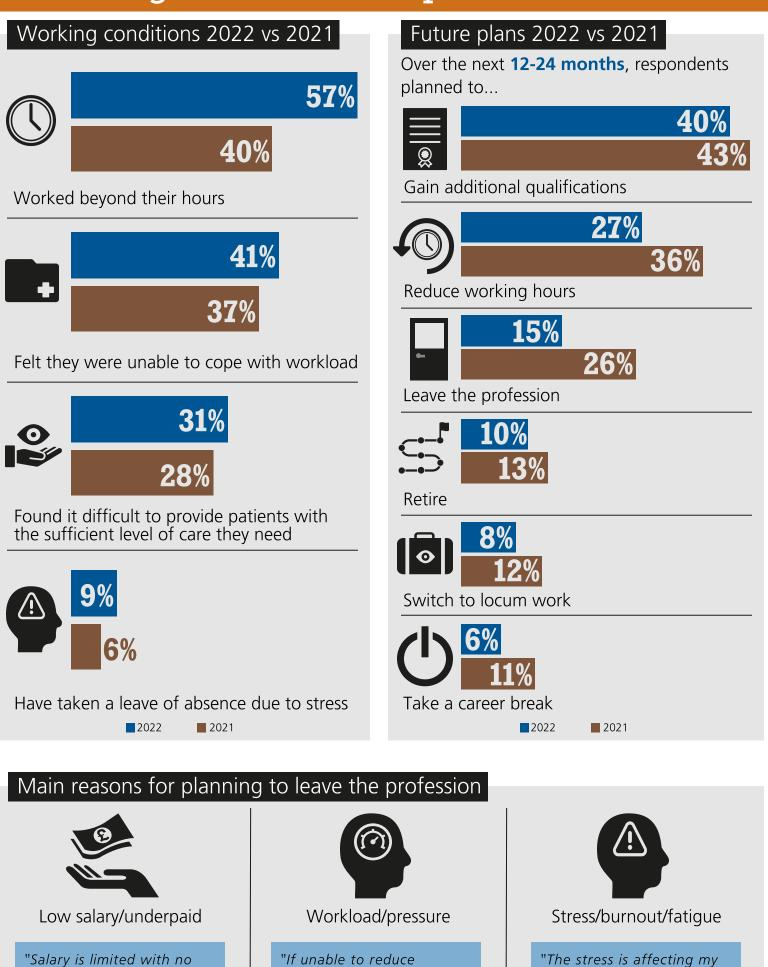
Introduction

This report contains findings from the General Optical Council (GOC) Registrant Workforce and Perceptions Survey 2022, conducted online by Enventure Research in March and April 2022. All survey results presented within this report are based on data weighted by registrant type (optometrist, dispensing optician, student optometrist, student dispensing optician) to accurately reflect the GOC register. The survey received 4,102 responses, which represents a 14% response rate.

Job satisfaction



Working conditions and plans for the future



"If unable to reduce workload, will need to consider moving on."

increases imminently due.

Cost of living is increasing."

Optometrist

Dispensing optician

health; both mental and

Optometrist

physical."

Perceptions of the GOC

The GOC's performance







agreed that the GOC **sets fair standards**







agreed that the GOC **ensures the quality of the optical profession**



66%

agreed that the GOC **promotes** equality, diversity and inclusion in its work





agreed that the GOC **charges** registration fees which are reasonable





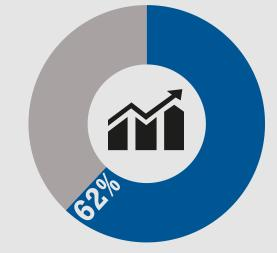


agreed that the GOC **is fair to registrants when taking action through the FTP process**, but 45% don't know

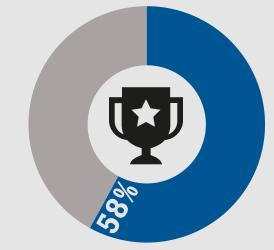
Meeting strategic objectives

Agreement that the GOC is meeting its strategic objectives

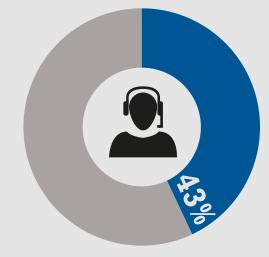
The GOC is **building a culture of continuous improvement**



The GOC is **delivering world-class regulatory** practice



The GOC is transforming customer service



To view the full report, please visit www.optical.org/survey2022